

Project Acronym:	IRIS
Project Full Name:	Integrated and Replicable Solutions for Co-Creation in Sustainable Cities
Grant Agreement:	No 774199
Project Duration:	5 years (starting 1 October 2017)

Deliverable 5.2

Planning of Utrecht integration and demonstration activities

Work Package:	WP5
Task:	T5.2
Lead Beneficiary:	UTR
Due Date:	30 September 2018 (M12)
Submission Date:	30 September 2018 (M12)
Deliverable Status:	Final
Deliverable Style:	R
Dissemination Level:	PU
File Name:	D5.2 Planning of Utrecht integration and demonstration activities.pdf



This project has received funding from the European Union's Horizon 2020 research and innovation program under grant agreement No 774199



Authors

Surname	First Name	Beneficiary
Peekel	Arno	Utrecht Sustainability
		Institute/Utrecht University
Harmelink	Mirjam	Municipality of Utrecht
Broekman	Martijn	Bo-Ex
Scheifes	Ragnhild	LomboXnet
Hensbroek	Maarten	Municipality of Utrecht

In case you want any additional information or you want to consult with the authors of this document, please send your inquiries to: <u>irissmartcities@gmail.com</u>.

Reviewers

Surname	First Name	Beneficiary
van Hemel	Carolien	Utrecht Sustainability
		Institute/Utrecht University
Krafft	Jackie	Université De Nice Sophia
		Antipolis

Version History

Version	Date	Modifications made by
0.1	20 June 2018	Common template with Nice and Gothenburg
0.2	27 June 2018	Template with task assignments
0.5	15 August 2018	Feedback and input from TT-leaders
0.9	14 September 2018	First draft version for review
0.95	26 September 2018	Second draft version for review
1.0	29 September 2018	Final version to be released to the EC

Disclaimer

This document reflects only the author's view. Responsibility for the information and views expressed therein lies entirely with the authors. The Innovation and Networks Executive Agency (INEA) and the European Commission are not responsible for any use that may be made of the information it contains.



Executive Summary

Scope and context

This Deliverable 5.2 concerns a report providing the coordination structures and procedures concerning governance, communication, monitoring and impact analysis, local risk assessment, periodic reporting, and planning of Utrecht integration and demonstration activities aligned between Utrecht IRIS ecosystem partners. From the kick off of the project, the 3 LH cities Utrecht, Nice and Gothenburg identified a need for a joint approach, aimed at lasting the whole project duration. Therefore, LH cities have cooperated to use common methodology (tables, figures and so forth) in writing the deliverables D5.1/6.1/7.1 and D5.2/6.2/7.2, whilst keeping freedom to adapt according to local needs and context.

Deliverable D5.2 is part of task T5.2 of WP5. Task T5.2 ensures the optimal coordination, collaboration and communication between the Utrecht IRIS ecosystem partners and involved stakeholders, supporting optimal preparation and implementation of all foreseen Utrecht LH interventions. T5.2 further facilitates the interface between the activities of WP5 and other WPs (WP3 Business modelling, WP4 City Innovation Platform, WP9 Monitoring and Evaluation), and the other LH cities Nice and Gothenburg and the Follower Cities Vaasa, Alexandropoulos, Focsani and Santa Cruz de Tenerife.

Activities comprise:

- Developing coordination structures and procedures concerning governance, communication, monitoring and impact analysis, local risk assessment, periodic reporting.
- Organising periodic meetings with Utrecht IRIS ecosystem partners, international IRIS project partners, as well as stakeholders in the demonstration district for regular progress follow up.
- Aligning planning and investment agendas between Utrecht IRIS ecosystem partners, both during and after the project.

Success is measured in terms of participation and satisfaction (through continued commitment in the meetings and project activities) of the Utrecht IRIS ecosystem partners, the IRIS international project partners, as well as stakeholders in the demonstration district (e.g. local communities, schools, technology providers), and achievement of project results in conformance with the established planning and budget, including replication at the district, city, region and national level.

This Deliverable provides detailed information on the way IRIS Lighthouse City Utrecht has planned the coordination not only into its own ecosystem to ensure an effective implementation of demonstration activities, but also:

- to maximize the lessons learnt thanks to a cross-cultural approach, made possible by the IRIS-project
- to facilitate the Replication within LH cities and Follower cities.

The Deliverable is intended for the following audiences:

- Utrecht IRIS ecosystem partners, as it should provide a detailed overview of the planning and organisation of the planned interventions
- Stakeholders in the demonstration district as it should provide them with information about planning, resource usage and on how local stakeholders will be involved;
- International IRIS project partners in the other lighthouse cities and follower cities;



• Broader public which is interested in the details of the demonstration.

The deliverables D5.1 and D5.2 cover different aspects of the description of planned interventions in the Utrecht ecosystem.

Deliverable D5.1 describes the baseline, ambitions, barriers and drivers of the five TTs and the various integrated solutions that will be demonstrated (the <u>WHAT</u> of the demonstration activities in Utrecht). Deliverable D5.2 complements these descriptions by elaborating on the governance and financing of the Utrecht demonstration (the <u>HOW</u> of the demonstration). Both deliverables together form a reference document on which the actual implementation of the integrated solutions in the Tasks 5.3 till 5.7 will be based.

D5.2 has relationships with deliverables of other work packages on the <u>STRATEGY</u> part. With WP1 for the Transition strategy, WP9 for the KPIs and the monitoring approach, WP3 for the results of interviews with IRIS partners about ambitions and possible business models, and WP4 for the functionalities of the City Innovation Platform (CIP).

In conclusion, progress has been made in setting up the coordination structures and procedures concerning governance, communication, monitoring and impact analysis, local risk assessment, periodic reporting, and planning of Utrecht integration and demonstration activities aligned between Utrecht ecosystem partners.

So far, no major deviations are anticipated compared to the DoA, and the current coordination structures and procedures will benefit an effective implementation of the integrated solutions.



Table of Contents

Ta	ble of	Cont	ents	5
	List of	Figu	res	6
	List of	Tabl	es	e
	List of	Abb	reviations and Acronyms	7
1.	Intr	oduc	tion	8
	1.1.	Sco	pe, objectives and expected impact	8
	1.2.	Disc	claimer	9
	1.3.	Con	tributions of partners	9
	1.3.	1.	Joint approach between LH cities	9
	1.3.	2.	Contribution from Utrecht IRIS ecosystem partners	9
	1.4.	Rela	ation to other activities	10
	1.4.	1.	Input from D5.1 and other WPs	10
	1.4.	2.	Relation with tasks in WP5	11
	1.5.	Stru	icture of the deliverable	11
2.	Met	thod	ology	13
	2.1.	Me	thodology task 5.2	13
	2.2.	Me	thodology deliverables D5.1 and D5.2	13
3.	Coo	rdina	ation of LH integration and demonstration activities	15
	3.1.	Dev	reloping coordination structures and procedures concerning governance	15
	3.2.	Con	nmunication	18
	3.3.	Мо	nitoring and impact analysis	19
	3.4.	Per	iodic reporting	21
	3.5.	Org	anizing periodic meetings	23
	3.5.	1.	Utrecht Ecosystem meetings	23
	3.5.	2.	Utrecht cross-WP workshops	24
	3.6.	Con	clusion on coordination of LH integration and demonstration activities	25
4.	Alig	ning	planning and investment agendas between Utrecht IRIS ecosystem partners	27
	4.1.	Upo	dated investment plan Utrecht	27
	4.2.	Pro	gramme of requirements and procurement	27
	4.3.	Alig	ning planning of activities with investment planning	28



		rs	•
5.	Loca	l risk assessment	31
6.	Out	out to other work packages	33
	6.1.	Interdependencies with WP3	33
	6.2.	Interdependencies with WP4	33
	6.3.	Interdependencies with WP9	
7.		clusions	
8.		rences	
0.	nere		
Li	st of	Figures	
		Relation of Deliverable D5.2 to other activities	11
Fig	ure 2.	Deliverable D5.2 writing process	14
		IRIS Transition Tracks with 16 IRIS Solutions	
_		Coordination structures of Utrecht Demonstration and involvement of Utrecht IRIS eco	
•		Interaction between EU project level communication (WP11) and local level commun	
_		P6-WP7) in the IRIS project	
Fig	ure 6.	The IRIS methodology for KPI definition (source: IRIS deliverable D1.1)	20
_		Planning of WP5-deliverables (red dots depict contribution of Tasks to a deliverable)	
_		Planning of periodic reporting to EC (purple triangles depict deadlines)	
		Planning of IRIS internal intermediate reporting periods	
_		. Citizen engagement workshop: Mapping exercise - 30 January 2018	
FIE	ure 11	. Example of Programme of Requirements for Integrated Solution	29
Li	st of	Tables	
		Jtrecht Demonstration Transition Track Leaders	
		Responsibilities LHCSM, WP5-lead and TT-leads for Utrecht demonstration	
		ist of reports WP5 (internal and external progress reports and deliverables)	
		Jtrecht Demonstration Investment Plan	
Ta	ble 5. l	ocal risks and mitigation measures Utrecht demonstration	32



List of Abbreviations and Acronyms

Abbreviation	Definition
CIP	City Innovation Platform
DoA	Description of Action
EU	European Union
FC	Follower City
IS	IRIS Solution
KPI	Key Performance Indicator
LH	Lighthouse
LHCSM	Lighthouse City Site Manager
MaaS	Mobility as a Service
PoR	Programme of Requirements
PV	Photovoltaic
RES	Renewable Energy Sources
TT	Transition Track(s)
WP	Work Package



1. Introduction

D5.2 'Planning of Utrecht integration and demonstration activities' sets out key functions and activities in this domain for the IRIS project (Grant Agreement No. 774199), funded by the European Commission's Horizon 2020 Research and Innovation Program (H2020). This document gives insight in the way the integration and demonstration activities have been organized in Utrecht, one of the three Lighthouse cities in the IRIS project. This deliverable describes the planning and alignment with investments by Utrecht IRIS ecosystem partners and should be read together with deliverable D5.1. Deliverable D5.1 defines the baseline and ambition of the demonstration in Utrecht and contains more detailed information about the integrated solutions. The deliverables D5.1 and D5.2 function as a reference document for a successful implementation of the planned activities.

1.1. Scope, objectives and expected impact

The <u>DoA states</u> that the aim of the deliverable D5.2 is to ensure the optimal coordination, collaboration and communication between the Utrecht ecosystem partners and involved stakeholders, supporting optimal preparation and implementation of all foreseen Utrecht Lighthouse interventions. The Deliverable provides a detailed and up-dated (at M12) action plan of the demonstration activities foreseen in Utrecht.

It will also be used as a referral update for the later coordination of activities. Planned budget and investment forecasts are included in the content. Finally, this will facilitate LH cities and Follower Cities the identification of demonstrators that are of interest for replication.

This Deliverable D5.2 provides detailed information on the way Utrecht Lighthouse City has planned the coordination not only into its own ecosystem to ensure an effective implementation of demonstration activities, but also:

- to maximize the lessons learnt thanks to a cross-cultural approach that is made possible by an EU-funded project
- to facilitate the Replication within LH cities and Follower cities

Besides the international collaboration in the joint approach, Utrecht IRIS ecosystem partners (see Figure 4) were addressed and associated in detailing a local action plan as follows:

- setting up a coordination team that is responsible for coordinating the cooperation between Utrecht IRIS ecosystem partners in updating, detailing and (budget) planning of the demonstration activities. The coordination team consists of the LHCSM, WP5-leader and Transition Track leaders and has 2-3-weekly meetings.
- setting up project meetings with all Utrecht IRIS ecosystem partners, including those of other WPs (see Figure 4), to ensure a well-established exchange between WPs and a common mindset of goals, project structure and planning.

The Deliverable is intended for the following audiences:



- Utrecht IRIS ecosystem partners, as it should provide a detailed overview of the planning and organisation of the planned interventions
- Stakeholders in the demonstration district as it should provide them with information about planning, resource usage and on how local stakeholders will be involved;
- International IRIS project partners in the other lighthouse cities and follower cities;
- Broader public which is interested in the details of the demonstration.

1.2. Disclaimer

The information in this report represents the best estimates and knowledge obtained at the time of writing. Due to the innovative and exploratory nature of many of the activities planned, changes and modifications to the information written in this report may occur due to circumstances not foreseen at the time of writing.

1.3. Contributions of partners

1.3.1. Joint approach between LH cities

The 3 LH (Utrecht, Nice and Gothenburg) have identified early in the project that they will deliver a common set of Deliverables: D5.1 and D5.2 for Utrecht, D6.1 and D6.2 for Nice, D7.1 and D7.2 for Gothenburg.

From the project kick off, the recurrent identification of a need for a joint approach led **D567.1/D567.2** lead editors to stand for a dedicated Working session "Session 1B: Lighthouse Cities site exchange" that was held on this occasion of the Consortium Plenary Board in Goteborg (M6) $-27-29^{th}$ of March 2018. Conclusions of this Working session were to set-up a "cooperation structure/LH Task Force" between LH cities that aims at facilitating benchmark.

It has been decided that this "cooperation structure/LH Task Force" will learn by doing, and therefore will adopt a joint approach focusing at first stage for both **D567.1** and **D567.2**, and aiming at lasting during the whole project lifecycle.

Final conclusions of the workshop were that despite the need for a joint approach, LH cities keep having their own specificity: local context, geographical features, and national financial & legal regulations. As a consequence, when appropriate, some chapters will integrate a focus part dedicated to each LH city. All in all, the 3 lead editors together with Utrecht as coordinator and the Quality Assurance Manager have communicated in order to deliver the most harmonized set of chapters and sections possible for D5.2, D6.2 and D7.2.

1.3.2. Contribution from Utrecht IRIS ecosystem partners

The following Utrecht IRIS ecosystem partners contributed to specifying the local action plan:

- Municipality of Utrecht: WP5-lead and overall coordination, provided input for TT#4
- Stichting Bo-Ex '91: provided input for TT#1 and TT#5
- LomboXnet: provided input for TT#2 and TT#3



- Stedin: provided input for TT#2 and TT#3
- University Utrecht/Utrecht Sustainability Institute (UU/USI): Overall coordination, producing draft text and match with inputs form WP1, review 90% of the report.

The contribution from Utrecht IRIS ecosystem partners was coordinated by Municipality of Utrecht (WP5-lead) and UU/USI (LHCSM) by organizing working sessions, bilateral meetings and collecting draft texts of specific

1.4. Relation to other activities

The deliverables D5.1 and D5.2 cover different aspects of the description of planned interventions in the Utrecht ecosystem. Where D5.1 deals with baseline, ambitions and a detailed description of planned activities, D5.2 mainly describes the management structures and processes associated with the demonstrators. Since the two Deliverables are two sides of the same coin, there is significant correspondence in both directions between the two of them.

The DoA states that both D5.1 and D5.2 describe the planning of the demonstration. To prevent overlap and the same text in both deliverables it was decided, in consultation with the Project Coordinator, QAM, LHCSM of Nice and Gothenburg and WP6 and WP7-leads, that the planning for each of the interventions will be described in D5.1 along with a precise and realistic specification of ambitions, and activities. The planning in D5.2 represents the aligning of the planning and investment agendas between Utrecht IRIS ecosystem partners, both during and after the project.

1.4.1. Input from D5.1 and other WPs

This deliverable is part of the WP5 "Utrecht Lighthouse City demonstration activities" and Task 5.2. It reports on the preparatory activities in the first year and focusing on the planning, organization and financing of the demonstration activities. This deliverable is closely related to the other tasks and deliverables in WP5. Together with Task 5.1 and Deliverable 5.1 it describes the way the demonstration in Utrecht will be executed.

Deliverable D5.1 describes the baseline, ambitions, barriers and drivers of the five TTs and the various integrated solutions that will be demonstrated. It describes so to say the <u>WHAT</u> of the demonstration activities in Utrecht. Deliverable D5.2 complements these descriptions by elaborating on the governance, planning and financing of the Utrecht demonstration.

Deliverable D5.2 describes the <u>HOW</u> of the demonstration. Both deliverables together form a reference document on which the actual implementation of the integrated solutions in the Tasks 5.3 till 5.7 will be based. The relationships between the tasks and deliverables within WP5 are depicted in Figure 1.

Figure 1 also shows the relationships with other work packages on the <u>STRATEGY</u> part, with WP1 on the one hand for the Transition strategy and WP9 on the other hand for the KPIs and the monitoring approach and WP3 for the results of interviews with IRIS partners about ambitions and possible business models. Finally, WP5 is in close contact with the other two LH cities as described in section 1.3.1.



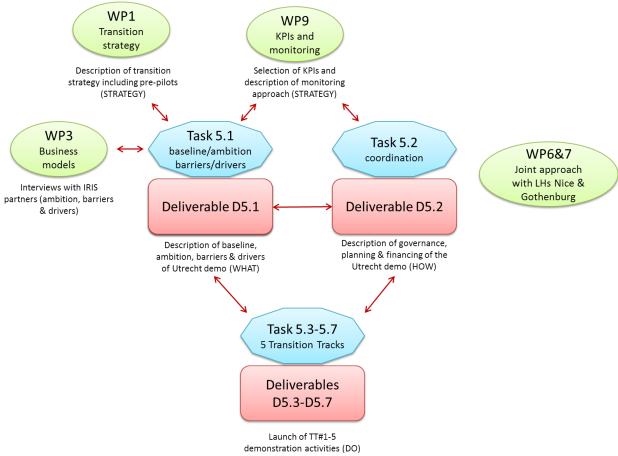


Figure 1. Relation of Deliverable D5.2 to other activities

1.4.2. Relation with tasks in WP5

WP5 consists of seven tasks, of which task 5.1 and 5.2 are reported in deliverables D5.1 and D5.2. The other five tasks are related to the five transition tracks of IRIS and are all aimed at demonstrating integrated solutions. The results described in this deliverable are essential for the proper execution of the various demonstration activities. Due to the work done in task 5.2, it is clear what responsibilities each partner has and at which moment activity of partners is expected. Also verifying the planned investments and planning and linking them to the demonstration activities is a relevant result for the success of the entire demonstration in Utrecht.

1.5. Structure of the deliverable

- Chapter 2 presents the methodology on which D5.2 is based, highlighting specifically the joint approach adopted that aims at lasting for the whole project and fostering exchange of good practices amongst LH cities.
- Chapter 3 reports on horizontal activities such as "monitoring and evaluation" (WP9), "communication" (WP10), events and workshops organized.
- Chapter 4 provides an updated investment planning



- Chapter 5 elaborates on the local risk assessment.
- Chapter 6 aims at identifying interdependencies amongst Work Packages and Tasks.
- Chapter 7 presents conclusions and recommendations.



2. Methodology

2.1. Methodology task 5.2

The <u>DoA states</u> that deliverable D5.2 is a report "providing the coordination structures and procedures concerning governance, communication, monitoring and impact analysis, local risk assessment, periodic reporting, and planning of Utrecht integration and demonstration activities aligned between Utrecht IRIS ecosystem partners".

The work undertaken in T5.2 in the first year consists of setting up current coordination structures and procedures that will benefit an effective implementation of the integrated solutions. Therefore, the following key activities have been undertaken:

- Setup of coordination structures aligned with the TTs and horizontal WPs of IRIS.
- Defining roles and responsibilities of LHCSM, WP5-lead, TT- and task-leaders.
- Coordinate a regular periodic meeting schedule with a coordination team (consisting of LHCSM, WP5-lead and TT/task-leaders) and the Utrecht project team (consisting of all involved Utrecht IRIS ecosystem partners).
- Coordination of communication at Utrecht ecosystem level through the setup of a Local News Desk and cooperation with WP10-lead ESCI.
- Cooperation with WP1- and WP9-partners to set up a process to select Key Performance Indicators as the basis for a strategy for monitoring and impact analysis.
- Setup a joint approach with the 3 LH cities aimed at lasting the duration of the IRIS project.
- Reporting to the European Commission, the project coordinator and the Utrecht ecosystem on progress in the IRIS project.
- Verification and updating of the investment planning submitted in the application phase.
- Development of a governance structure, including a Programme of Requirements, to structure, specify and purchase all investments needed to demonstrate the integrated solutions during the IRIS project.
- Aligning project planning and investments with activities and investments outside the IRIS project by developing and discussing an overall time schedule for the entire demonstration in Utrecht, with mutual relations between the activities in the transition tracks.
- Identification of local risks and mitigation measures based upon the work reported in D5.1 identifying the barriers and drivers per integrated solution.

2.2. Methodology deliverables D5.1 and D5.2

Deliverable D5.1 and D5.2 together form a reference document of the demonstration activities in Utrecht. From this reference point the deployment of activities will be carried out, providing all involved international IRIS project partners, reviewers and readers (public document) a good understanding of the ambitions of the Utrecht demonstration and how it is organised.



The Joint approach amongst LHs (see section 1.3.1) led LH cities to define a common set of chapters and sections, in order to:

- ensure a full completion of commitments listed in the DoA,
- taking full benefit of this joint approach by fostering the sharing of good practices amongst LH cities,
- provide harmony amongst the 3 LH approaches that will ease both internal and external communication.

This Deliverable provides detailed information on the way IRIS Lighthouse City Utrecht has planned the coordination not only into its own ecosystem to ensure an effective implementation of demonstration activities, but also:

- to maximize the lessons learnt thanks to a cross-cultural approach that permits a EU-funded project
- to facilitate the Replication within LH cities and Follower Cities

The LHCSM and WP5-lead led the writing process of deliverable D5.2. In an iterative approach feedback and input is gathered in the common template. A draft deliverable has been reviewed according to the procedures in the IRIS Project Management Plan (D11.1). The feedback of the reviewers is processed in the final deliverable.

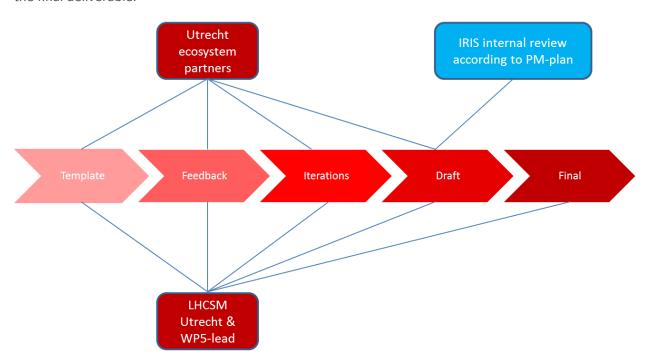


Figure 2. Deliverable D5.2 writing process



3. Coordination of LH integration and demonstration activities

3.1. Developing coordination structures and procedures concerning governance

The overall concept of IRIS is the Transition Strategy comprising of five (5) Transition Tracks (TT) that together provide a universal yet versatile framework to address both common and district specific challenges. Within these five TT, IRIS envisions to demonstrate a set of integrated solutions built on top of both mature and innovative technologies. The integrated solutions are defined on the basis of a common-shared know-how interchange among the lighthouse and followers cities, and planning of replication from the early beginning of the project. All solutions already know emerging innovative business models, albeit in different phases of maturity. The IRIS TT and IS are presented in Figure 3.

Sma and	Transition Track #1: Smart renewables and closed-loop energy positive districts		Transition Track #2: Smart Energy Management and Storage for Grid Flexibility		Transition Track #3: Smart e-Mobility Sector		Smart e-Mobility		sition Track #4: y Innovation form (CIP) Use Cases	2545	ransition Track #5: zen engagement and co-creation
	Positive Energy Buildings		Flexible electricity grid networks		Smart Solar V2G EVs charging		Services for Urban Monitoring	*	Co-creating the energy transition in your everyday environment		
	Near zero energy retrofit district		Smart multi-sourced low temperature district heating with innovative				Services for City Management and Planning		Participatory city modelling		
			storage solutions		Innovative Mobility		Services for Mobility		Living labs		
	Symbiotic waste heat networks	E.	Utilizing 2nd life batteries for smart large scale storage schemes				Services for the Citizens		Services for Grid Flexibility		Apps and interfaces for energy efficient behaviour

Figure 3. IRIS Transition Tracks with 16 IRIS Solutions

These five TT are also the backbone of the demonstration in Utrecht. For each one of these TTs, a partner per "Transition Track" is assigned, who provides a technical approach with concerned stakeholders and oversees activities during the 3 phases of the project, from documentation of prepilots, through demonstration activities, up-to replication activities. Table 1 lists the Utrecht partners who lead a transition track. Details about the integrated solution to be demonstrated in Utrecht are available in D5.1 as well as the descriptions of the pre-pilots in the deliverables of WP1.

List of roles and responsible partners for Utrecht demonstration					
LHCSM	UU/Utrecht Sustainability	Arno Peekel			
	Institute				
WP5 lead	Gemeente Utrecht	Mirjam Harmelink			
TT#	Task	Partner	Task leader		
TT1:	5.3	Stichting Bo-Ex '91 (BOEX)	Martijn Broekman		
TT2:	5.4	LomboXnet (LOM)	Ragnhild Scheifes		

D 5.2 Dissemination Level: **Public** Page **15** of **44**



TT3:	5.5	LomboXnet (LOM)	Ragnhild Scheifes
TT4:	5.6	Gemeente Utrecht (UTR)	Mirjam Harmelink
TT5:	5.7	Stichting Bo-Ex '91 (BOEX)	Martijn Broekman

Table 1. Utrecht Demonstration Transition Track Leaders

The responsibilities of LHCSM, WP5-lead and TT-leads are specified in Table 2.

Are	LHCSM duties	WP5 lead duties	TT lead duties
Management	Design an appropriate and consistent work plan to ensure efficient follow-up between LH cities, FCs and WPs	Design an appropriate and consistent work plan to ensure efficient follow-up within his/her own WP	Design an appropriate and consistent work plan to ensure efficient follow-up within his/her own Task
	Coordinate the technical work between LH cities and WPs and incorporate in work plans	Coordinate the technical work within the WP in line with the agreed work plan	Coordinate the technical work within the Task according to the agreed work plans.
	Refine and update work plan following PSC proposals and decisions	Refine and update work plan following QRM proposals and decisions	Refine and update the work plan following WPL requests
Quality	Coordinate interaction between LH cities and WPs and with external partners	Plan, coordinate and harmonise the content of the deliverables within his/her own WP	Contribute to deliverables' content.
	Chair of meetings with Utrecht IRIS ecosystem partners (cross WP)	Organise WP meetings	
Reporting	Coordinate structure of deliverables and reports	Contribute to the final report	Give full technical support to WPL through in-depth
	Report overall progress to the PC in regular meetings	Report technical progress to the PC in regular reports via the QRM	understanding of technologies developed within his/her task and be
	Be official representative in relevant situations	Be official communication interface with other WPs	the official communication interface w.r.t. other tasks.

Table 2. Responsibilities LHCSM, WP5-lead and TT-leads for Utrecht demonstration

To ensure coherence between the different TTs within WP5, the LHCSM and WP5-lead work closely together in the overall coordination of the Utrecht Demonstration. Two coordination structures have been set up for the Utrecht ecosystem (see Figure 4).

D 5.2 Dissemination Level: **Public** Page **16** of **44**



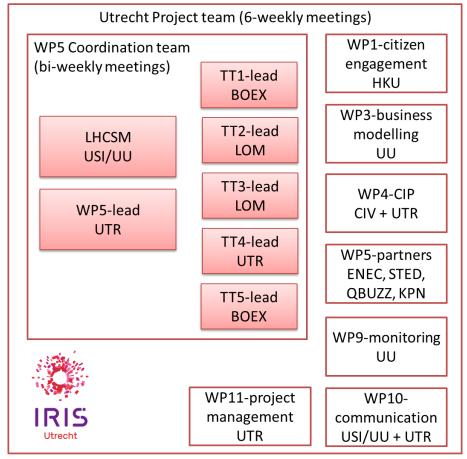


Figure 4. Coordination structures of Utrecht Demonstration and involvement of Utrecht IRIS ecosystem partners

- a WP5 coordination team that is responsible for the daily coordination and the cooperation between Utrecht IRIS ecosystem partners in updating, detailing and (budget) planning of the demonstration activities. The coordination team consists of the LHCSM, WP5-leader and Transition Track leaders and has 2-3-weekly meetings.
- An Utrecht Project team (at IRIS project and Demonstration level) that consists of all Utrecht IRIS ecosystem partners, including those of other WPs, to ensure a well-established exchange between WPs (see Figure 4) and a common mindset of goals, project structure and planning. The Utrecht Project team has 6-weekly meetings.

The WP5 coordination team sets up the structures in which the activities to be demonstrated are developed and planned. Every activity is planned and where applicable synergy is sought to create an effective and efficient process of the demonstration activities (see also Deliverable D5.1 for details and the established planning of activities).

From their different responsibilities, the WP5 coordination team collects feedback and input from Utrecht IRIS ecosystem partners by organizing (bilateral) meetings with these partners. These meetings are also used to commit the Utrecht IRIS ecosystem partners to the investments and planning of the activities. The overall progress is reported in the Utrecht Project team.



3.2. Communication

As reported in the Communication and Dissemination Plan (D10.1, submitted 22 December 2017), 'communication is a vital horizontal activity that supports and interacts with almost every element of the project. Each deliverable and development of the project is a potential source of content, editorial highlight or achievement to profile. A heartbeat of IRIS communication and dissemination activities will be profiling the extensive developments of our three lighthouse cities and accelerating replication and exploitation in the follower cities and beyond. A relationship with WP3 and exploitation will gather momentum during the course of the project and be regularly updated and revised in light of market analyses, monitoring results and commercial potential of IRIS solutions developed.'

Communication in the Utrecht ecosystem is coordinated with respect of the structure and guidelines laid out in the Communication and Dissemination Plan. As a local partner, Utrecht Sustainability Institute/Utrecht University is lead in the local communication about the project. And as such, they participate in the WP10-coordination meetings. Furthermore, activities consisted of:

- Setting up the Local News Desk. The Local News Desk is responsible for identifying and using the most appropriate channels and messages to their defined audiences and target segments. Local news desks have the freedom to choose the most effective method, message and delivery channel – also taking a proactive approach to distribute IRIS news to powerful multipliers.

The cooperation with the Communication & Dissemination (C&D) secretariat (IRIS partner ESCI) is defined by

Figure 5.

- Setting up a localized IRIS website aimed at the Utrecht ecosystem and at the citizens of the demonstration area Kanaleneiland-Zuid. The URL of the localized website is http://iris-utrecht.nl and is launched at the end of September 2018.
- Gathering and coordinating the local news in Utrecht by joining the communication channels of the Utrecht IRIS ecosystem partners.
- Managing Twitter and LinkedIn feed with reference to the IRIS-accounts and identity.





Figure 5. Interaction between EU project level communication (WP11) and local level communication (WP5-WP6-WP7) in the IRIS project

Annex 1 gives an overview of communication and dissemination activities from the Local News Desk in Utrecht. The table in annex 1 is a document that is kept as a logbook of all the communication and dissemination activities in Utrecht during the IRIS project.

Besides communication about the IRIS project as explained above, in the Utrecht ecosystem periodic meetings (6-weekly) with the Utrecht IRIS ecosystem partners are organized for regular progress follow up (see section 3.1). And finally, with respect to the citizen engagement activities in TT#5, a communication plan will be developed to successfully reach the citizens of the demonstrations area Kanaleneiland-Zuid.

3.3. Monitoring and impact analysis

A relevant part of the demonstration in the three LH cities is using Key Performance Indicators (KPIs) as a basis for the monitoring strategy to be able to quantify the impacts of the sustainable activities in the district. The selection of relevant KPIs and setting up a monitoring framework is and will be done in close cooperation with the international IRIS project partners from WP1 and WP9.

The cooperation in WP1 resulted in deliverable D1.1 that was submitted in M9 (June 2018) and was aimed at determining the appropriate list of KPIs for the technology solutions proposed in IRIS by either gathering existing ones in the project's proposal that fit well to the requirements of the specific solutions, and/or introducing new ones, in order to assess more accurately the success level of each technology or methodology tested by the demonstrators. The definition of KPIs is conducted in accordance with other European projects leading the way towards energy smartification of European



cities. Thus, most of the selected KPIs were developed within the SCIS [1] and CITYkeys [2] initiatives, which have created lists of KPIs for the evaluation of systems and technologies demonstrated in smart city projects.

The basic axis of the IRIS KPI framework lies on the definition of IRIS domains, namely technical, economic, environmental, social, ICT and legal. These domains (or dimensions) are complementing each other to set the holistic performance framework. And these are also complementing the PESTLE method that is used to define the barriers and drivers in deliverable D5.1.

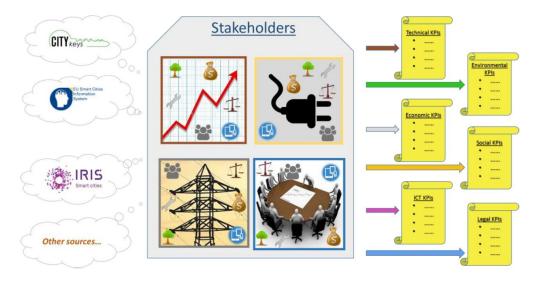


Figure 6. The IRIS methodology for KPI definition (source: IRIS deliverable D1.1)

Deliverable D1.1 is the first step towards the establishment of the monitoring infrastructure of the IRIS project. The list of KPIs, defined in D1.1, will be shared with D9.2, as D9.2 will go a step forward towards defining the necessary KPIs that will be used for the evaluation of each of the LH cities and not only for the specific demonstrated solutions. The data model and management plan for integrated solutions will be delivered in month 12 within D9.3. The monitoring infrastructure will be completed in month 24 with the establishment of a unified framework for harmonised data gathering, analysis and reporting (T9.3) and the deployment of the monitoring framework in LH cities (T9.4).

LHCSM and WP5-lead coordinate the feedback and input from the Utrecht IRIS ecosystem partners on the selection process of the list of KPIs, leading to a manageable and measurable set of KPIs. in the second year of the project (M13-M24). The list of KPIs will be translated into a concrete monitoring approach and monitoring equipment, as part of Tasks T5.3-T5.7, and will be reported in Deliverables D5.3-D5.7. And finally, necessary data for the monitoring, coming from the monitoring equipment or from available datasets, is connected to the KPIs.



3.4. Periodic reporting

As part of the Grant Agreement, the progress of the project is reported periodically. The quality assurance of the reporting process is described in the Project Management Plan (D11.1) as submitted in M2 of the project.

Besides the deliverable reporting process and the progress reporting after reporting periods as described in the DoA, the IRIS project coordinator City of Utrecht requests intermediate progress reports every six months.

The LHCSM and WP5-lead coordinate the several reporting processes and coordinate the contribution and support of appointed Transition Track and Task Leaders.

Table 3 provides a compilation of both kind of periodic reporting executed and foreseen.

Nr of periodic reporting	Description	Month of delivery		
1	Intermediate progress report initiated by	M6 (and every six months		
	IRIS Project Management UTR	afterwards)		
2	Deliverable D5.1	M12		
3	Deliverable D5.2	M12		
4	Progress report after reporting period 1	M12		
5	Deliverable D5.3/4/5/6/7	M24		
6	Progress report after reporting period 2	M30		
7	Progress report after reporting period 3	M42		
8	Deliverable D5.8	M48		
9	Deliverable D5.9	M60		
10	Final progress report at end of project	M60		

Table 3. List of reports WP5 (internal and external progress reports and deliverables)

The planning of each report type is given in Figure 7 till Figure 9.

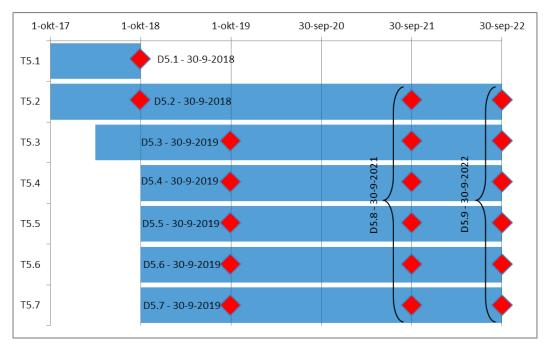


Figure 7. Planning of WP5-deliverables (red dots depict contribution of Tasks to a deliverable)

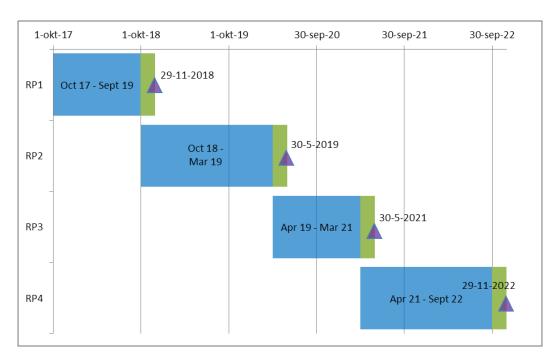


Figure 8. Planning of periodic reporting to EC (purple triangles depict deadlines)

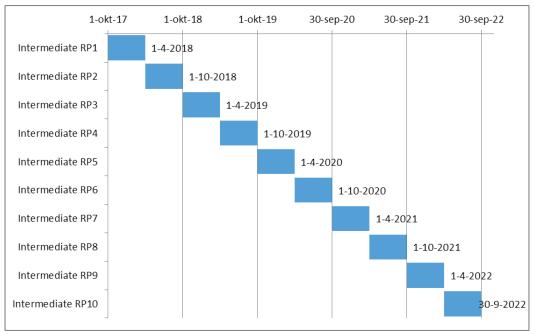


Figure 9. Planning of IRIS internal intermediate reporting periods

The approach (and responsibilities) used for writing this deliverable D5.2, as described in section 2 and in Figure 2, will be used for all reports.

3.5. Organizing periodic meetings

Despite a well-detailed DoA, Utrecht IRIS ecosystem partners have created new approaches, developed project-specific methodologies, and some partners (mostly WP-leaders) will deploy not-yet-foreseen activities (a.o. organising interview, specific workshops) to carry out their task. Therefore, LH cities organise periodic meetings to integrate and take into account output from others running WPs. This leads LHCSM and WP5 lead to adopt a global overview of the project, and permit a smooth articulation of activities, and more basically support partners in the organisation of various IRIS events (a.o. CPB, workshops).

Two different kinds of event are organized.

- Local Ecosystem meetings are organized in order to prepare and coordinate the demonstration activities.
- Cross-WP workshops are organized with horizontal IRIS partners in order to take into account output from others running WPs.

3.5.1. Utrecht Ecosystem meetings

Utrecht IRIS ecosystem partners organise a mix of remote-meetings and face-to-face meetings with local stakeholders according to importance of issues to be addressed.

As described in section 3.1 the Utrecht demonstration is coordinated at two levels Coordination team and Project team. At both level periodic meetings are organized:



- Coordination team: The coordination team has bi-weekly meetings that are prepared by the LHCSM by sending an up-to-date action list. In the meetings the action list is used as agenda to go through all the steps that need to be taken towards a successful demonstration.
- Project team: A review of WP-progress from WP1 to WP11 is systematically done in order to provide to all Utrecht IRIS ecosystem partners the opportunity to interact and detect potential opportunities (Detect a IS in another LH to be replicated, cf WP5/6/7, Communicate on an event, cf WP10, etc) and threats (a.o. interdependencies with another WP, overlapping of activities). These meetings are held every six weeks and are prepared, coordinated and hosted by the LHCSM. Minutes are sent to Utrecht IRIS ecosystem partners in Dutch.

3.5.2. Utrecht cross-WP workshops

In the first year of the IRIS project, several workshops were organized by other WPs and a majority of the Utrecht IRIS ecosystem partners attended these workshops to share the questions and knowledge from the Utrecht demo and to learn from international IRIS project partners in other WPs. These workshops established cross-WP-links that benefit the integration of solutions and cross-WP-relations between international IRIS project partners.

3.5.2.1. WP4 workshop on USEF 21 March 2018

The goal of this workshop was to get a clear picture of the role of Universal Smart Energy Framework (USEF) in the innovative ecosystem that is aimed for with the IRIS demonstration activities. After a presentation explaining what USEF is, the workshop used the elaboration of so-called sprints of four use cases.

The workshop resulted in a better understanding of USEF and the possibilities to connect with the City Innovation Platform. From the sprints of the four use cases barriers and drivers emerged that helped both WP4 as WP5 in the next steps.

The workshop was also performed at the 2nd Consortium Plenary Board meeting in Gothenburg 27-29 March.

3.5.2.2. WP3/WP9 workshop - 19th of April 2018

In this workshop, coordinated by IRIS project partners RISE (WP9-lead), the Utrecht IRIS ecosystem partners were guided in a structured workshop to define the ambition level of each TT and IS. From these ambition levels, a brainstorm on possible KPIs were deducted. The necessary data to quantify the KPIs and the ambition levels were mapped.

The workshop resulted in the foundation of the KPI and monitoring framework that will be used to objectively quantify the impacts that IRIS aims for. This workshop also resulted in a closer collaboration between LHCSM/WP5-lead with the WP9-team. The workshop also helped the WP9-team to get a better picture of the Utrecht demonstration, its challenges and involved Utrecht IRIS ecosystem partners. With these results, a list of KPIs and monitoring approach is drawn up that is manageable and feasible to perform in the Utrecht demonstration.

3.5.2.3. TT5 citizen engagement workshops with HKU – 30 January 2018, 6 March 2018, 7 May 2018

A main challenge in the Utrecht demonstration is to engage the citizens of the low-income and multicultural district area Kanaleneiland-Zuid. LHCSM and IRIS project partner HKU worked closely



together to develop the citizen engagement approach, as reported in deliverable D1.7. IRIS project partner HKU developed that approach and together with the LHCSM it was judged whether the approach would benefit the ambitions of IRIS. The method was applied to the Utrecht demonstration activities in 3 workshops:

- 30 January 2018: Mapping exercise for all integrated solutions of the five TT
- 6 March 2018: Scope-model for Getting to know the district w.r.t. the integrated solutions
- 7 May 2018: Setting up coordination structures for citizen engagement activities




Figure 10. Citizen engagement workshop: Mapping exercise - 30 January 2018

The series of workshops led to:

- Confidence in the citizen engagement method, and the application in the LH Nice and Gothenburg.
- Establishment of coordination structures for TT#5 in Utrecht demonstration (see deliverable D5.1 for details)
- Approach for first citizen co-creation activities regarding smart street lighting.

3.6. Conclusion on coordination of LH integration and demonstration activities

Progress has been made in the coordination of LH integration and demonstration activities. Key activities include:

- Setup of coordination structures aligned with the TTs and WPs of IRIS, together with roles and responsibilities and a regular periodic meeting schedule.



- Coordination of communication at Utrecht ecosystem level through the setup of a Local News Desk and cooperation with WP11-lead ESCI.
- Cooperation with WP1- and WP9-project partners to set up a process to select Key Performance Indicators as the basis for a monitoring strategy.
- Reporting to the European Commission, the project coordinator and the Utrecht ecosystem on progress in the IRIS project.
- Setup a joint approach with the 3 LH cities aimed at lasting the duration of the IRIS project.

So far, no major deviations are anticipated compared to the DoA regarding the coordination structures of the LH integration and demonstration activities.



4. Aligning planning and investment agendas between Utrecht IRIS ecosystem partners

Note: Up-dated planning of deployment of the demonstration activities in the five Transition Tracks, including the alignment between the five TTs and external stakeholders' activities in the demonstration area can be found in Deliverable D5.1. This chapter focuses on the governance and alignment of the planned investment.

4.1. Updated investment plan Utrecht

Among the Utrecht IRIS ecosystem partners that committed to invest in the transition activities bilateral meetings were planned with the LHCSM. These meetings served the purpose to put the investment planning into perspective of the demonstration activities planning.

The investment plan as submitted with the proposal was used to determine significant deviations. For the demonstration in Utrecht this led to only one deviation, i.e. Bo-Ex plans to invest more money (2 million Euros instead of 1.2 million Euros) in the application of PV-panels on its twelve apartment buildings, that will be retrofitted as part of IRIS. The extra investment is necessary for buying more PV-panels and PV-panels with a higher peak voltage. The updated Investment Plan for the Utrecht Demonstration, with the change in investments in PV-panels highlighted, is given in Table 4.

4.2. Programme of requirements and procurement

Besides the update of the investment planning, the Utrecht ecosystem prepared procedures that govern the investments foreseen for the Utrecht demo, since quite some investments will be done during the demonstration project as depicted in Table 4. Therefore T5.2 included the development of a governance structure, including a Programme of Requirements, to structure, specify and purchase all investments needed to demonstrate the integrated solutions during the IRIS project. The PoR will be signed by all Utrecht IRIS ecosystem partners involved in that integrated solution to prevent misunderstandings and safeguard an effective and efficient procurement process, and realize cost-effective solutions with proper contracts and tender procedures.

Figure 11 shows an example of the PoR for one of the integrated solutions. Note: The PoR includes all solutions that will be integrated in the Utrecht demonstration project, whether they are financially supported by IRIS/Horizon2020 or not. The example chosen, the district-wide PV-system, is financed by IRIS-project partner Bo-Ex and is not financially supported by H2020.

The budget for procurement of equipment is allocated with different Utrecht IRIS ecosystem partners. Every Utrecht IRIS ecosystem partner that will purchase equipment or subcontract is responsible for following the rules as laid out in the Grant Agreement and national procurement legislation. In order to facilitate the procurement and subcontracting process, the LHCSM provided instructions to the involved



Utrecht IRIS ecosystem partners, to secure best value for money and proper documentation in procurement dossiers.

4.3. Aligning planning of activities with investment planning

The planning of deployment of the integrated solutions and the alignment between transition tracks is described in the planning sections in deliverable D5.1. The coordination team has developed a time schedule for the entire demonstration in Utrecht, with mutual relations between the activities in the transition tracks. In the 2-3 weekly meeting of the coordination team, this schedule is used to discuss the investments of the coming months. While determining the investments in the coming months the coordination team also looks for opportunities to align with investments outside the IRIS project. For example, the public space around an apartment building under refurbishment will be refurbished by the municipality of Utrecht. Or the renewal of the energy infrastructure or the sewerage as an apartment building is being renovated. Aligning these activities and investments makes the whole district more attractive and increases the support of the local community in the demonstration area.

UTRECHT LIGHTHOUSE	Investment	Cost	Cost Cost recovery allocation								
DEMONSTRATION INVESTMENT PLAN	cost	recovery	Hor 2020	r 2020 Public partners		Industrial partners			Other		
Eligible + non eligible investments				BoEx	MunU	Enec	Lomb	Qbuzz	Sted	Citizens	Other
TOTAL			2.175.388	20.416.000	1.751.680	593.000	127.920	124.000	89.532	0	300.000
%			9%	879	%		4	%		1%	
TOTAL	24.777.520	25.577.520	2.175.388	20.416.000	1.751.680	593.000	127.920	124.000	89.532	0	300.000
Tr1 Smart RES and NZE district	21.732.680	22.532.680	432.000	19.456.000	1.751.680	593.000	0	0	0	0	300.000
1. District-scale PV + DEMS	1.575.000	2.375.000	75.000	2.000.000	0	0	0	0	0	0	300.000
2. DH with biomass and low temp	500.000	500.000	0	0	0	500.000	0	0	0	0	0
3. HEMS TOON	161.000	161.000	112.700	0	0	48.300	0	0	0	0	0
4. NZEB refurbishment	16.100.000	16.100.000	0	16.100.000	0	0	0	0	0	0	0
5. Smart (hybrid) e-heating + BEMS	1.386.000	1.386.000	30.000	1.356.000	0	0	0	0	0	0	0
6. Hybrid AC/DC home grid + BEMS	110.000	110.000	110.000	0	0	0	0	0	0	0	0
7. Smart street lighting DC-RES-WIFI	1.900.680	1.900.680	104.300	0	1.751.680	44.700	0	0	0	0	0
Tr2 EMS and Storage for Flexibility	1.818.440	1.818.440	768.908	960.000	0	0	0	0	89.532	0	0
1. Stationary storage district + BEMS	1.520.000	1.520.000	560.000	960.000	0	0	0	0	0	0	0
2. District energy management system	298.440	298.440	208.908	0	0	0	0	0	89.532	0	0
Tr3 Smart E-mobility services	606.400	606.400	354.480	0	0	0	127.920	124.000	0	0	0
1. V2G e-cars, e-vans, e-buses	308.800	308.800	232.960	0	0	0	75.840	0	0	0	0
2. Smart solar V2G chargers + DEMS	297.600	297.600	121.520	0	0	0	52.080	124.000	0	0	0
Tr4 City Info Platform & Services	420.000	420.000	420.000	0	0	0	0	0	0	0	0
1. City Information Platform	100.000	100.000	100.000	0	0	0	0	0	0	0	0
2. City Information Market	40.000	40.000	40.000	0	0	0	0	0	0	0	0
3. City Interlink	70.000	70.000	70.000	0	0	0	0	0	0	0	0
4. CIP Information services	210.000	210.000	210.000	0	0	0	0	0	0	0	0
Tr5 Citizen Engagement	200.000	200.000	200.000	0	0	0	0	0	0	0	0
1. Engagement & co-creation	30.000	30.000	30.000	0	0	0	0	0	0	0	0
2. Change agent leaders	120.000	120.000	120.000	0	0	0	0	0	0	0	0
3. Virtual Home & District experience	50.000	50.000	50.000	0	0	0	0	0	0	0	0

Table 4. Utrecht Demonstration Investment Plan

D 5.2 Dissemination Level: **Public** Page **28** of **44**



IDIS: Integrated	nd Replicable Solution	os for Co Creatio	on in Sustains	blo Citios			
ikis. integrateu a	nu kepiicable solutioi	is for co-creation	on in Sustaine	ible cities			
Program of Requ	irements				Date	8-8-2018	
District-scale PV	panels				Compiled by	Martijn Broekma	an
Transition Track	#1				Version	2	
Description							
	egrated PV-system inst						
	d, leading in a high sha	re of locally pro	duced and co	nsumed renew	able power at dis	strict scale making F	V profitable without
subsidies.							
Compiled by	T	Т		T			
Organisation	Stichting Bo-Ex '91						
Name	Martijn Broekman						
Function	Project manager						
Signature							
Timeline within	IRIS						
October 2018-Se	•						
	ement and implementa	ation					
Procurement: Fr	om October 2018						
Implementation	: From begin 2019						
Tender procedur	re						
	lings: single private ten	der procedure	for each apar	tment building	. Schools	: Multiple private to	ender procedure.
	not funded by the IRIS						
Criteria for assig		,					
Lowest price: tot	tal costs for installation	and commissio	oning.				
Location(s) of Im							
	ildings in Kanaleneilan district of Kanaleneilan		idoscoon De	Schatkamer M	IRO Litracht		
3 30110013 III tile (alstrict of Kanalenenan	u-Zuiu. De Kaie	паозсоор, Бе	Jenatkanner, iv	ibo otreciti.		
Requirements	B 1.11						
	Description	4-		C			
1	Technical requiremen PV-panel should at lea		capacity of 20	Comn	nents		
	PV-panel should have			•	m		
	PV-panel to degredate			11111 by 1,000111			
	A minimum of 4 and a		•	ould be connec	ted to the anartm	ents directly	
	A minimum of 30 PV-p					ents unectry.	
	PV-panels to be conne					ement system.	
2	Dimensional/situation	nal requirement	ts				
	PV-panels to be instal	led on the roof	of the apartn	nent blocks / sc	hools.		
	Individual connections	s to the individu	ual tenants fo	r the apartmen	t buildings.		
	Possibility to exchange	e power betwe	en tenants in	the future.	-		
3	Contractual requireme	ents					
	Delivery of power beh		s allowed as	part of the Expe	erimenteerregelin	ng	
	Scope: installation and					-	
Garanty: 10 years on the PV-panels and convertors.							

Figure 11. Example of Programme of Requirements for Integrated Solution



4.4. Conclusions on aligning planning and investment agendas between Utrecht IRIS ecosystem partners

Progress has been made in the aligning planning and investment agendas between Utrecht IRIS ecosystem partners. Key activities include:

- Verification and updating of the investment planning submitted in the application phase.
- Development of a governance structure, including a Programme of Requirements, to structure, specify and purchase all investments needed to demonstrate the integrated solutions during the IRIS project.
- Aligning project planning and investments with activities and investments outside the IRIS project by developing and discussing an overall time schedule for the entire demonstration in Utrecht, with mutual relations between the activities in the transition tracks.

So far, no major deviations are anticipated compared to the DoA regarding the alignment of the demonstration planning and investment agendas of Utrecht IRIS ecosystem partners.



5. Local risk assessment

In this chapter the local risk assessment is discussed. The demonstration in Utrecht contains the introduction of a lot of new technologies to facilitate the energy and mobility transition. The inclusion of stakeholders and residents is essential in this transition.

Utrecht IRIS ecosystem partners involved in the respective transition tracks have provided the main barriers and drivers affecting the implementation of the integrated solutions. These barriers and drivers are described in deliverable D5.1. In some cases, when there is not a 100 % certainty that the barrier will materialize, barriers may be viewed as risks. In the same fashion, drivers may be viewed as opportunities. Barriers that might lead to risks are mentioned in this chapter (Table 5).

Transition Track	Identified risk Utrecht	Mitigation measures Utrecht
TT#1	1. No support for the plans for the	1. For every apartment building a
	retrofit within our tenants (for every	committee of tenants is invited to
	retrofit Bo-Ex requires a majority	participate in the project in an early stage.
	(minimum 70%) of tenants who	At the beginning of every project, a
	agree on the plan before the	tenant investigation is held to get known
	realization can start).	of the wishes and requirements of the
		tenants.
	2. Tenants are afraid of 'the power'	2. Expose the positive properties of PV-
	generated by the PV-panels on the	panels, focus on the risks of PV-panels for
	roof of their apartment building.	the tenants, invite people who already
		have PV-panels on their roof / refer to
		other similar situations and the feedback
		of the tenants.
	3. Tenants don't accept low	3. Expose the positive effects of low
	temperature (district) heating.	temperature heating, create a show
		house to experience low temperature
		heating, refer to other similar situations
		and the feedback of the tenants.
	4. The HEMS Eneco Toon is not	4. Organize citizen engagement activities
	accepted/understood by the	to participate tenants in the principle and
	tenants.	positive effects of the HEMS, invite
		people from outside to tell about their
		experiences with the HEMS, offer a one
		year energy coaching course for every
		tenant from the moment of
		delivery/completion of the project.
TT#2	1. No viable business case for 2 nd life	1. Legal and financial barriers will be
	batteries without subsidies	addressed by starting a EU-wide lobby on
		smart charging and use of storage as
		flexibility source
	2. No garage hoves become surileble	2. Do Ev has a few garage haves for its
	2. No garage boxes become available to place the 2 nd life batteries	2. Bo-Ex has a few garage boxes for its
	to place the 2 life patteries	own storage, that can be used
		Tenants are encouraged to stop renting



Transition Track	Identified risk Utrecht	Mitigation measures Utrecht			
		garage boxes by a small financial compensation			
	3. No prior experience available in Utrecht with 2 nd life batteries in garage boxes	3. Carefully design the demonstration (safety, loading capacity of floor, etc) and closely monitor when implemented			
	4. Regulatory barriers regarding self- consumption, smart charging strategies, double energy taxes could hamper the replication of 2 nd life batteries	4. Learn from the Utrecht demonstration and use lessons learnt in EU-wide lobby.			
TT#3	1. No interest in demonstration area Kanaleneiland-Zuid for the MaaS We Drive Solar	1. Communication and engagement of citizens in TT#5 activities. Start introduction of MaaS at location where people are interested. And use the first MaaS-users as ambassadors.			
	2. People find it difficult to operate the technology used for MaaS (booking app and V2G-charger), due to language barriers, low education level	2. Perform a test with the target audience aimed at gaining insight in the usability of the current technology. Change the technology where possible or provide instruction (courses).			
TT#4	Data service doesn't meet expectations of target audience	1. the process to develop data services contains several steps during development to confront design, prototypes etc with the expectations			
TT#5	1. The tenant/citizens of the district don't understand why we focus on specific matters regarding energy usage while there are bigger problems in the district the citizens are faced with (rats, criminality, less parking area, traffic accidents).	1. listen carefully to these messages and, if possible, link these problems to other existing initiatives and/or find integral solutions within the team which also cover the mentioned problems (partly) to gain sympathy and support for the IRIS project.			

Table 5. Local risks and mitigation measures Utrecht demonstration



6. Output to other work packages

Being a coordinating work package, WP5 has interdependencies with most of the other WPs. The relevant interdependencies for reaching the IRIS project goals are described in the next sections.

6.1. Interdependencies with WP3

WP3 being a work package focused on identifying bankable and replicable solutions will benefit from the activities in the three LH cities. In LH Utrecht, the following pathways will provide input to WP3:

- Implementation of the IS in the TT#1-3: Each technological solution to be implemented as part of the TT#1-3 has a business model or may lead to a business model. Recording of actual investments and costs together with the revenues provide quantified information to WP3.
- Development of data services in TT#4: the process of development of data services as described in deliverable D5.1 is aimed at challenging the market. Through these challenges, startups can emerge and become a new business opportunity. WP3 will facilitate the challenges as data service manager and bringing in knowledge about the steps to evolve from a startup to a business. TT#4 also develops data services that may provide existing companies an opportunity to expand their business.
- Creating new jobs in TT#5: the co-creation activities in TT#5 give the citizens a lot of influence on the direction of several IS. Since the demonstration area Kanaleneiland-Zuid is a low-income and multicultural disctrict, with high unemployment rates, the IRIS project team will cooperate with local SME's and will focus on opportunities for citizens to start a new business or creating new jobs aligned with the transition activities.

6.2. Interdependencies with WP4

According to DoA, WP4 aims at "offering an open, reusable and reliable platform for sharing data, speeding-up innovation, standardisation and implementation of smart application." The interdependencies with WP4 manifest themselves in the following ways:

- Cooperation to fill the CIP with available datasets from the Utrecht IRIS ecosystem partners: CIP provides an architecture and platform to host and connect data sources. With respect to the topics in IRIS the Utrecht IRIS ecosystem partners can provide data sources to the CIP.
- Development of data-services in TT#4: The data services that will be developed as part of TT#4 can and will benefit from the CIP and the unlocked data.
- Monitoring data in CIP: WP5 being the demonstration in Utrecht will monitor the transition. Data of these monitoring activities will be stored in the CIP.

6.3. Interdependencies with WP9

Interdependencies with WP9 focus on creating a KPI set that perfectly fits the local situation in Utrecht. This is realized by exchange of local knowledge and ambitions with WP9-project partners. Furthermore,



the cooperation with WP9 is to develop a monitoring strategy that best describes the demonstrations results



7. Conclusions

Deliverable D5.2 is together with deliverable D5.1 the first step in the actual implementation of the demonstration activities in Lighthouse City Utrecht. Deliverable D5.2 presents the work undertaken in Task 5.2 (Coordination of Utrecht integration and demonstration activities) of WP5. Task 5.2 is a task that lasts the entire duration of the IRIS project and provides and manages coordination structures and governance procedures for an optimal execution of activities between Utrecht IRIS ecosystem partners as well as with international IRIS project partners from other Lighthouse & Follower Cities and horizontal work packages.

The deliverables D5.1 and D5.2 cover different aspects of the description of planned interventions in the Utrecht ecosystem.

Deliverable D5.1 describes the baseline, ambitions, barriers and drivers of the five TTs and the various integrated solutions that will be demonstrated (the <u>WHAT</u> of the demonstration activities in Utrecht). Deliverable D5.2 complements these descriptions by elaborating on the governance and financing of the Utrecht demonstration (the <u>HOW</u> of the demonstration). Both deliverables together form a reference document on which the actual implementation of the integrated solutions in the Tasks 5.3 till 5.7 will be based. D5.2 has relationships with deliverables of other work packages on the <u>STRATEGY</u> part. With WP1 for the Transition strategy, WP9 for the KPIs and the monitoring approach and WP3 for the results of interviews with IRIS partners about ambitions and possible business models.

Progress has been made in setting up the coordination structures and procedures concerning governance, communication, monitoring and impact analysis, local risk assessment, periodic reporting, and planning of Utrecht integration and demonstration activities aligned between Utrecht IRIS ecosystem partners. Key achievements include:

- Setup of coordination structures aligned with the TTs and WPs of IRIS, together with roles and responsibilities and a regular periodic meeting schedule.
- Coordination of communication at Utrecht ecosystem level through the setup of a Local News Desk and cooperation with WP11-lead ESCI.
- Cooperation with WP1- and WP9-project partners to set up a process to select Key Performance Indicators as the basis for a strategy for monitoring and impact analysis.
- Setup a joint approach with the 3 LH cities aimed at lasting the duration of the IRIS project.
- Reporting to the European Commission, the project coordinator and the Utrecht ecosystem on progress in the IRIS project.
- Verification and updating of the investment planning submitted in the application phase.
- Development of a governance structure, including a Programme of Requirements, to structure, specify and purchase all investments needed to demonstrate the integrated solutions during the IRIS project.
- Aligning project planning and investments with activities and investments outside the IRIS project by developing and discussing an overall time schedule for the entire demonstration in Utrecht, with mutual relations between the activities in the transition tracks.
- Identification of local risks and mitigation measures based upon the work reported in D5.1 identifying the barriers and drivers per integrated solution.



So far, no major deviations are anticipated compared to the DoA, and the current coordination structures and procedures will benefit an effective implementation of the integrated solutions.



8. References

- [1] A. G. Marijuan and S. Moller, "Smart Cities Information System: Key Performance Indicator Guide v.2.0.," https://www.smartcities-infosystem.eu/sites/default/files/document/scis_kpi_guide.pdf, 2017.
- [2] P. Bosch and et al., "CITYkeys indicators for smart city projects and smart cities.," https://www.researchgate.net/publication/326266723_CITYkeys_indicators_for_smart_city_projects_and_smart_cities, 2016.



Annex 1 – Overview Communication & Dissemination activities Utrecht

IRIS - WP 5 Communication &	IRIS - WP 5 Communication & Dissemination actions						
Communication/Dissimenat ion	Date	Туре	Description	Channel			
Communication	25 September 2017	share	IRIS: An exciting new #EUSmartCities project starting October 2017: News to follow #SmartCities #Mobility #citizenengageme nt #H2020	USI twitter			
	29 September 2017	share	Discover the new flagship project @IRISsmartcities organised around five key challenges	USI twitter			
	18 October 2017	post	Civity announces participation in IRIS project	Civity website			
	23 October 2017	share	Update from IRIS kick-off meeting	USI twitter			
	24 October 2017	share	Update from IRIS kick-off meeting	USI twitter			
	28 November 2017	post	News article announcing Utrecht's participation in IRIS Smart Cities	UU website			
	05 December 2017	post	News article announcing Utrecht's participation in IRIS Smart Cities	USI website			
	07 December 2017	share	Article promoting Utrecht as frontrunner for engery efficiancy	USI website / USI Facebook page			



		in Europe due to projects as Smart	
		Solar Charging and IRIS	
january 2018	post	Article in Bo-Ex magazine 'Thuis'	Article
04 January 2018	share	Cross-post from LomboXnet about increasing the	USI twitter
		number of solar powered cars in Utrecht	
09 January 2018	share	Article explaining IRIS project in Bo-Ex magazine "Thuis"	USI website
24 January 2018	post	Promoting an interview with Joop Oude Lohuis of Gemeente Utrecht on IRIS	USI twitter
26 January 2018	share	Cross-post from VulogTech	USI twitter
30 January 2018	share	Promoting the Pathways to Sustainability conference	USI twitter
09 February 2018	post	Promoting IRIS at the Pathways to Sustainability conference	USI twitter
15 February 2018	share	IRIS project in Kanaleneiland subsidised	USI twitter
15 February 2018	post	Press release about IRIS project in Kanalaeneiland Zuid and European funding	City of Utrecht / USI website / USI Twitter
15 February 2018	letter	Letter to Muncipal Council about IRIS project	Board of City of Utrecht
23 February 2018	share	Cross-post from about Nice IRIS Ecosystem	USI twitter



02 140 401-	nost	Municipality	City of Htmochtoboit-
02 March	post	Municipality	City of Utrecht website
2018		announces that	
		Kanaleneiland will	
		become a	
		sustainable	
		district	
13 March	share	We Drive Solar	USI twitter
2018		and EU Innovation	
		Deal	
15 March	share	Promoting article	USI website
2018		from smarter	
		communities	
23 March	share	Six month	USI twitter
2018		milestone for IRIS	
		Utrecht	
10 April	post	Promoting an	USI twitter
2018	•	interview with	
		Mirjam Harmelink	
		about reducing	
		energy bills	
11 April	share	Cross-post about	USI twitter
2018	31141 C	"Do-tanks"	oor contest
12 April	post	Visit Carolien van	USI twitter
2018	post	Hemel at Smart	OSI CWILLET
2010		Cities Summit	
16 April	post	Promoting	USI twitter
2018	post	interview with	OSI (WILLE)
2018		Martin Whybrow	
		about Lighthouse	
23 April	share		USI twitter
'	Silare	Cross-post about	OSI (WILLEI
2018	chara	electric busses	LICI turittor
25 April	share	Promoting article	
2018		from smarter	
26		communities	1101
26 April	share	Cross-post about	USI twitter
2018		Gotheburg project	
		meeting	
01 May	share	Cross-post about	USI twitter
2018		electric busses	
07 May	share	Promotion EU	USI twitter
2018		Regions Week	
11 May	post	Number of	USI twitter
2018		electric vehicles	
		increased by 78%	
		in 2017	
11 May	share	Promotion	USI twitter
2018		interview Carolien	
	l		



			van Hemel	
16	May	post	Video interview	USI website / USI
2018			with Carolien van	Facebook
			Hemel about IRIS	
17	May	post	Opening EU green	USI twitter
2018			week in Utrecht	
21	May	share	Cross-post of	USI twitter
2018			Mayor Jan van	
			Zanen mentioning	
			IRIS in openings	
			speech at EU	
			Green Week	
22	May	share	Preparation of	USI twitter
2018			IRIS Citizen	
			Engagement	
			workshop	
23	May	post	A European first	USI twitter
2018			in Utrecht: 20 full	
			electric cars	
			charged with solar	
			energy - after	
			sunset	
	June	share	Promoting Urban	USI website
2018			Reverd podcast	
			about	
			Bidirectional	
			chargers and the	
			implementation in	
			Kanaleneiland for	
0.0	la	alaawa	IRIS	LICI to vitte ou
	June	share	Article on public	USI twitter
2018	luna	nost	participation	LICI twitter
2018	June	post	promoting	USI twitter
2018			positive	
			developments for electric mobility in	
			Utrecht	
14	June	share	Cross-post of We	USI twitter
2018	Juile	SHALE	Drive Solar and	OSI (WILLEI
2010			Renault winning	
			the international	
			Partnership	
			Award	
26	June	post	Stedin encourages	USI twitter
2018	Julie	ροσι	Utrecht residents	OSI (WILLEI
2010			to switch to	
			electric cooking	
			electric cookilig	



	30 June 2018	post	Muriel Pels	Utrecht University Centre for
	2018		@Utrecht presenting the	Entrepreneurship
			IRIS project,	twitter
			business models	
	03 July	post	for smart cities Promoting	USI twitter
	2018	ροσι	Stedin's green	OSI (WILLEI
			initiatives	
	11 July	share	4.3 billion people	USI twitter
	2018		will live in cities	
	24 tolo	-1	by 2020	LICI to sitt and
	24 July 2018	share	promoting Innovative City	USI twitter
	2010		Conference in	
			Nice	
	30 July	post	Promoting msart	USI twitter
	2018		solar charging	
	13 August 2018	share	Congratulating	USI twitter
	2018		Alexandroupolis on their energy	
			projects	
	29 August	share	Cycling	USI twitter
	2018		infrastructure in	
	20 4		Utrecht	
	29 August 2018	share	Promoting smart cities	USI twitter
Dissemination	23 -25	Organisatio	Kick-off Meeting	Meeting
	October	n	in Utrecht	5 5 6
	2018 09	presence	Using the	Conference
	February	presence	Pathways to	Conference
	2018		Sustainability	
			conference as an	
			opportunity to	
			promote IRIS with	
			a banner, stand and USI	
			employees	
	4-6 April	presence	Participation Roel	Conference
	2018		Massink at	
			EUROCITIES	
			Environment Forum in	
			Amsterdam	
	11 & 12	Visit	Participation	Conference
	April 2018		Carolien van	
			Hemel at Portugal	



		Constant Citi	
		Smart Cities Summit in Lisbon	
16-18 April 2018	Visit	Participation Muriel Pels at EUROCITIES Knowledge Society Forum in Ghent	Conference
26 April 2018	Visit	Participation at project meeting in Gothenburg	Meeting
21 May 2018	Visit	Participation Carolien van Hemel & Muriel Pels at Opening EU Green Week in Utrecht	Conference
22 - 24 May 2018	Visit	Participation Muriel Pels at EU Green Week in Brussels	Conference
06 June 2018	presence	Presentation by Joop Oude Lohuis at PROVADA Real Estate Fair in Amsterdam	Conference
13 & 14 June 2018	Visit	Participation Mirjam Harmelink at 2018 International Business Festival - Smart Cities Realised Summit in Liverpool	Conference
19 - 22 June 2018	Visit	Participation Hans Sakkers at ICLEI World Congress in Montreal	Conference
20, 25 -26 June 2018	Sessions	Interactive sessions with inhabitants of Kanaleneiland about smart street lighting in Utrecht	Citizen engagement



27 - 28	Visit	Participation of	Conference
June 2018		Muriel Pels &	
		Haye Folkertsma	
		at European	
		Innovation	
		Partnership for	
		Smart cities &	
		Communities	
		General Assembly	
		in Sofia	
16 - 17	visit	Participation of	Conference
July 2018		Haye Folkertsma	
		& Thomas Kruse	
		at Creative	
		Dialogue DE-NL	
		on E-Mobility in	
		Munchen	